
Unveiling the Secrets of Photographic Excellence: Master the Nikon D810 with Our Comprehensive Guide

In the realm of digital photography, the Nikon D810 stands as a beacon of excellence, captivating photographers with its exceptional image quality, versatility, and advanced features. However, unlocking the true potential of this camera requires a deep understanding of its capabilities.

Introducing "Mastering the Nikon D810: The Mastering Camera Guide Series," your definitive guide to unlocking the secrets of this photographic powerhouse.

Embark on a comprehensive tour of the Nikon D810's physical features, including:



Mastering the Nikon D810 (The Mastering Camera Guide Series) by Darrell Young

★★★★ 4.7 out of 5

Language : English

File size : 82565 KB

Text-to-Speech : Enabled

Screen Reader : Supported

Enhanced typesetting : Enabled

Print length : 611 pages



Intuitive Body Design: Navigate the camera's controls effortlessly with a detailed overview of its buttons, dials, and menus.

- Exceptional Sensor: Delve into the world of the D810's full-frame, 36.3-megapixel sensor, discovering its unparalleled resolution and dynamic range.
- Precision Autofocus System: Master the camera's lightning-fast and accurate autofocus system.
- Versatile Lens Compatibility: Explore the extensive range of Nikon lenses that seamlessly integrate with the D810, empowering you to capture stunning images in diverse scenarios.

Gain full command over the D810's exposure settings, including:

- **Exposure Modes**: Understand the different exposure modes available and when to use each for optimal results.
- Aperture and Shutter Speed: Learn to manipulate these crucial settings to achieve creative effects and control depth of field.
- ISO Control: Discover the art of managing ISO sensitivity, balancing noise levels with image quality.
- Histogram Interpretation: Empower yourself with the ability to analyze histograms to ensure proper exposure and avoid image clipping.

Transform your shots into captivating works of art through the principles of composition:

 Rule of Thirds: Enhance the visual appeal of your images by positioning key elements along the thirds of the frame.

- Leading Lines: Guide the viewer's eye through the photograph by utilizing leading lines, adding depth and interest.
- Negative Space: Learn to effectively use negative space to create a sense of balance and emphasize the subject.
- Cropping and Editing: Refine your compositions by cropping incamera or through post-processing software.

Master the art of lighting to create stunning images:

- Natural Lighting: Make the most of ambient light, understanding its properties and how to harness it for various scenarios.
- Artificial Lighting: Explore the use of flash, continuous lighting, and reflectors to enhance your images in low-light conditions.
- Advanced Lighting Techniques: Learn creative lighting techniques such as bounce flash, multiple light setups, and using color gels.

Freeze the action and convey movement in your photographs:

- Freeze Motion: Master the techniques of using high shutter speeds to capture sharp images of moving subjects.
- Motion Blur: Create a sense of dynamism by intentionally using slower shutter speeds to capture motion.
- Panning: Learn to follow moving subjects with your camera, creating breathtaking images with blurred backgrounds.

Complete your photographic journey with essential post-processing techniques:

- Raw File Conversion: Understand the benefits of shooting in RAW and how to convert RAW files to JPEG or TIFF formats.
- Image Editing: Enhance your images using software such as Adobe Photoshop or Lightroom, adjusting brightness, contrast, color balance, and more.
- Organizing and Archiving: Learn to manage and organize your images efficiently, ensuring their long-term preservation.


Address common problems encountered with the Nikon D810, including:

- Troubleshooting Autofocus: Solve autofocus issues by understanding their causes and applying solutions.
- Image Quality Issues: Identify and resolve issues related to noise, sharpness, and color accuracy.
- Technical Error Codes: Learn to interpret error codes and take appropriate actions to resolve them.

With "Mastering the Nikon D810: The Mastering Camera Guide Series," embark on a transformative journey that will elevate your photography to new heights. Gain the skills, knowledge, and confidence to capture images that captivate and inspire. Let this comprehensive guide be your trusted companion on your path to becoming a true master of the Nikon D810.

Mastering the Nikon D810 (The Mastering Camera Guide Series) by Darrell Young

★ ★ ★ ★4.7 out of 5Language: EnglishFile size: 82565 KBText-to-Speech: Enabled




Screen Reader : Supported Enhanced typesetting : Enabled Print length : 611 pages





Java Learn Java In Days: Your Fast-Track to Programming Proficiency

Are you ready to embark on an extraordinary journey into the world of programming with Java? David Chang, the acclaimed author and programming expert, brings...



Srimad Bhagavatam Second Canto by Jeff Birkby: A Literary Masterpiece

In the vast tapestry of ancient Indian literature, the Srimad Bhagavatam stands as a towering masterpiece, an inexhaustible source of wisdom and inspiration. Its Second Canto,...