
## How to Diagnose, Fix, or Replace Your Car Brakes: The Ultimate Guide

Your car's brakes are one of the most important safety features, and they need to be in good working Free Download at all times. But even the best brakes can wear out over time, and when they do, it's important to know how to diagnose the problem and fix it. This guide will teach you everything you need to know about car brakes, from diagnosing common problems to fixing and replacing them yourself.



Brake Repair: How to Diagnose, Fix, or Replace Your Car's Brakes Step-By-Step: How to Diagnose, Fix, or Replace Your Car's Brakes: Step-By-Step by Devyn Overton

🚖 🚖 🚖 🚖 4.7 out of 5	
Language	: English
File size	: 55552 KB
Text-to-Speech	: Enabled
Screen Reader	: Supported
Enhanced typesetting	: Enabled
Print length	: 144 pages



#### **Diagnosing Common Brake Problems**

There are a few common brake problems that can occur, and each one has its own unique symptoms. Here are some of the most common brake problems and how to diagnose them:

- Squealing brakes: Squealing brakes are usually caused by worn brake pads. When the brake pads get too thin, they will start to rub against the brake rotors, which will cause a squealing noise.
- Grinding brakes: Grinding brakes are usually caused by worn brake pads or rotors. When the brake pads or rotors get too worn, they will start to grind against each other, which will cause a grinding noise.
- Spongy brakes: Spongy brakes are usually caused by air in the brake lines. When there is air in the brake lines, the brake pedal will feel soft and spongy.
- Pulsating brakes: Pulsating brakes are usually caused by warped brake rotors. When the brake rotors get warped, they will cause the brake pedal to pulsate when you apply the brakes.

#### **Fixing Common Brake Problems**

Once you have diagnosed the problem with your brakes, you can start to fix it. Here are some tips on how to fix common brake problems:

- Replacing brake pads: Replacing brake pads is a relatively easy job that can be done in a few hours. You will need to Free Download new brake pads that are compatible with your vehicle. You will also need a jack, jack stands, a lug wrench, and a C-clamp.
- Replacing brake rotors: Replacing brake rotors is a more difficult job than replacing brake pads, but it can still be done at home with the right tools. You will need to Free Download new brake rotors that are compatible with your vehicle. You will also need a jack, jack stands, a lug wrench, and a torque wrench.


- Bleeding the brakes: Bleeding the brakes is necessary if there is air in the brake lines. Bleeding the brakes involves opening the brake bleeder screw and allowing the air to escape. You will need a wrench and a clear tube to bleed the brakes.
- Replacing brake lines: Replacing brake lines is a more difficult job that should be left to a professional. Brake lines are responsible for carrying brake fluid to the brakes, and they can become corroded or damaged over time.

#### When to Replace Your Brakes

It is important to replace your brakes when they are worn out. Worn brakes can be dangerous, and they can lead to accidents. Here are some signs that it is time to replace your brakes:

- Your brake pads are less than 1/4 inch thick.
- Your brake rotors are warped.
- Your brake lines are corroded or damaged.
- Your brake fluid is dark or dirty.
- Your brakes are making strange noises.
- Your brake pedal feels soft or spongy.
- Your car pulls to one side when you brake.


By following the tips in this guide, you can diagnose, fix, or replace your car brakes yourself. This can save you money and time, and it can also help you keep your car safe and reliable. If you are not comfortable working on your own brakes, you can always take your car to a mechanic. However, by learning how to do it yourself, you will be able to save money and keep your car in good condition.



Brake Repair: How to Diagnose, Fix, or Replace Your Car's Brakes Step-By-Step: How to Diagnose, Fix, or Replace Your Car's Brakes: Step-By-Step by Devyn Overton


🚖 🚖 🚖 🚖 4.7 out of 5	
: English	
: 55552 KB	
: Enabled	
: Supported	
tting: Enabled	
: 144 pages	





# Java Learn Java In Days: Your Fast-Track to Programming Proficiency

Are you ready to embark on an extraordinary journey into the world of programming with Java? David Chang, the acclaimed author and programming expert, brings...



### Srimad Bhagavatam Second Canto by Jeff Birkby: A Literary Masterpiece

In the vast tapestry of ancient Indian literature, the Srimad Bhagavatam stands as a towering masterpiece, an inexhaustible source of wisdom and inspiration. Its Second Canto,...